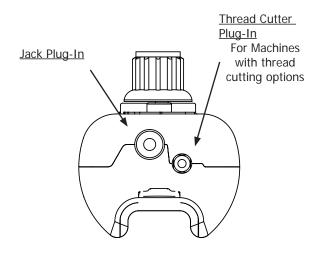
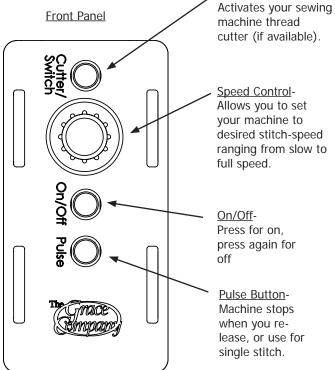
Grace Speed Control The Grace Speed Control is designed

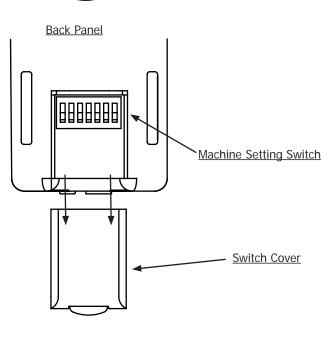
The Grace Speed Control is designed to work with almost any sewing machine.

Connecting to your sewing machine:






Thread Cutter-



For Technical Assistance please contact:

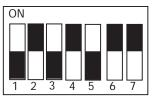
The Grace Company 1-800-264-0644

Setting 1



Juki / Singer black indicates switch position

Setting 2



Baby Lock / Brother Janome / New Home black indicates switch position

Setting 3



Bernina / Pfaff black indicates switch position

The Grace Speed Control Switch is compatible with most DC-powered machines. DC-powered machines usually have a separate foot pedal plug in and power cord plug in.

