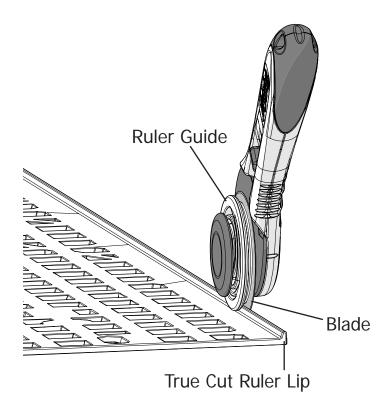
## **Included Parts**

(Some parts pre-assembled)







Straight Handle TC-09-1550

45 mm Blade TC-08-1102

Guide Pin TC-09-1377





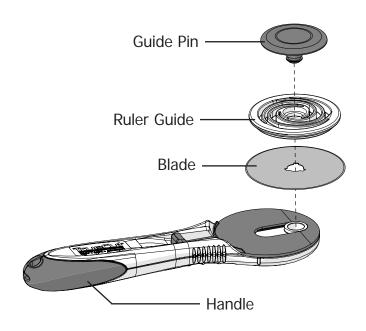
Pin TC-09-1378

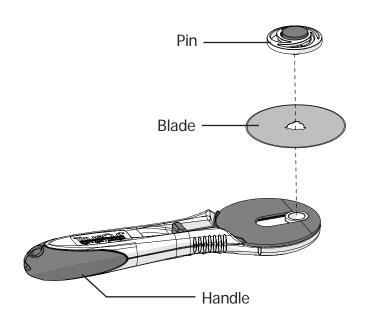
Ruler Guide TC-05-1258



## Configurations

Can be set up with or without the ruler guide.

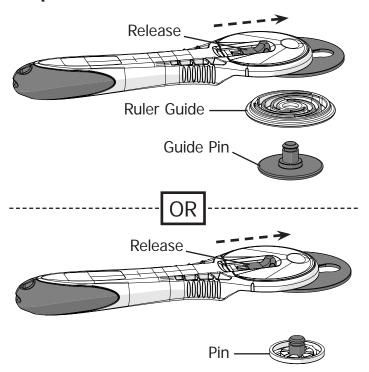




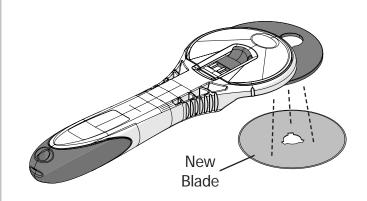
Pictured: With Ruler Guide Pictured: Without Ruler Guide

## **Changing the Blade**

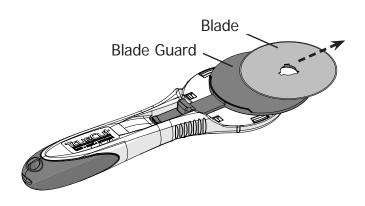
1 Push out the **release** to drop the **pin**.



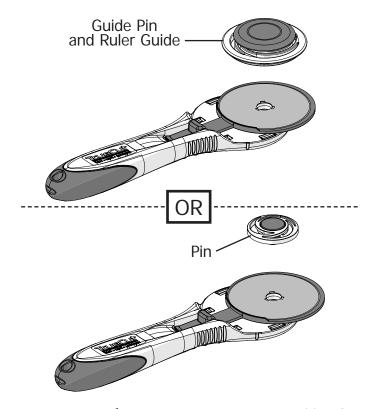
3 Position the handle over the **new**, sharp **blade**. The magnet will pick it up.



2 Carefully slide the **blade** off the **blade guard**.



4 Press the **pin** into the handle until it clicks in place.



August 3, 2021 Version 1.1 Patent Pending TrueCut